

Emergency Medical Advisory Group (EMAG)

Meeting Agenda

April 14, 2022 2:30 PM – 4:00 PM

Meeting Location:

Join Zoom Meeting https://us06web.zoom.us/j/82434475443?pwd=UXV2blpPM3o1eFlqRm4vcmpRWjRydz09

Phone Dial In: 1.669.900.6833 Meeting ID: 824 3447 5443 Passcode: 220252

Торіс	Time
 Welcome, Introductions, and Agenda Review – Sandy Damiano, PhD, Deputy Director Materials Review 	2:30 - 2:40
Additional Agenda Items for Discussion	
Other Member Announcements	
Approval of February Meeting Minutes – Stephanie Mello – ACTION ITEM	2:40 - 2:45
EMS Committees Update – Hernando Garzon, MD	2:45 – 2:55
COVID Update – Hernando Garzon, MD	2:55 - 3:10
Wall Times – EMAG Participants	3:10 - 3:45
 Work Group Updates – David Magnino and Brian Jensen 	
Hospital Surge Build Out	
 Computer Aided Dispatch (CAD) Interface 	
Alternate Destinations	
Public Comment: One comment per person/organization, limited to two minutes.	3:45 – 3:50
Closing Remarks & Adjourn – Sandy Damiano	3:50 - 4:00
Next Meetings	
 Thursday, June 9, 2022 / 2:30 – 4:00 PM 	
 Thursday, August 11, 2022 / 2:30 – 4:00PM 	

For more information, please visit the Emergency Medical Advisory Group website at: https://dhs.saccounty.net/PRI/EMS/Pages/Emergency-Medical-Advisory-Group.aspx

Meeting Minutes

February 10, 2022, 2:30 PM - 4:00 PM

Meeting Held Electronically

Zoom Video Conference https://us06web.zoom.us/j/82434475443?pwd=UXV2blpPM3o1eFlqRm4vcmpRWjRydz09 Phone Dial In: 1.669.900.6833 Meeting ID: 824 3447 5443. Passcode: 220252

American Medical Response (AMR) ALS Air Transport Providers – Mike Kaslin, REACH Air X Training Provider – Jason Hemler, CSUS BLS Providers, Public – James Hendricks, Herald Fire District EX-OFFICIO MEMBERS					
^ Metro Fire ^ Health X ALS Ground Transport Providers, Private – Karl Pedroni, American Medical Response (AMR) Law Enforcement – Lt. Shaun Hampton, Sheriff's Office ALS Air Transport Providers – Mike Kaslin, REACH Air Medical X Training Provider – Jason Hemler, CSUS BLS Providers, Public – James Hendricks, Herald Fire District EX-OFFICIO MEMBERS X BLS Providers, Private – James Pierson, Medic Ambulance X X Hospital System – Michael Korpiel, Dignity Health X X Hospital System – Michael Scates, Kaiser Permanente X X Hospital System – Kevin Smothers, MD, Sutter Health GUEST PRESENTER	ADVI	SORY GROUP MEMBERS			
X American Medical Response (AMR) Law Enforcement – Lt. Snaun Hampton, Sheriff's Office ALS Air Transport Providers – Mike Kaslin, REACH Air X Training Provider – Jason Hemler, CSUS BLS Providers, Public – James Hendricks, Herald Fire District EX-OFFICIO MEMBERS X BLS Providers, Private – James Pierson, Medic Ambulance X X Hospital System – Michael Korpiel, Dignity Health X X Hospital System – Michael Scates, Kaiser Permanente X X Hospital System – Kevin Smothers, MD, Sutter Health GUEST PRESENTER	X		X		
Medical X Training Provider – Jason Hemler, CSUS BLS Providers, Public – James Hendricks, Herald Fire District EX-OFFICIO MEMBERS X BLS Providers, Private – James Pierson, Medic Ambulance X X Hospital System – Michael Korpiel, Dignity Health X X Hospital System – Michael Scates, Kaiser Permanente X X Hospital System – Kevin Smothers, MD, Sutter Health GUEST PRESENTER	X			Law Enforcement – Lt. Shaun Hampton, Sheriff's Office	
XBLS Providers, Private – James Pierson, Medic AmbulanceXCounty Primary Health Division – Sandy Damiano, PhDXHospital System – Michael Korpiel, Dignity HealthXCounty EMS Administrator – David MagninoXHospital System – Michael Scates, Kaiser PermanenteXCounty EMS Medical Director – Hernando Garzon, MDXHospital System – Kevin Smothers, MD, Sutter HealthGUEST PRESENTER			X	Training Provider – Jason Hemler, CSUS	
X Hospital System – Michael Korpiel, Dignity Health X County EMS Administrator – David Magnino X Hospital System – Michael Scates, Kaiser Permanente X County EMS Medical Director – Hernando Garzon, MD X Hospital System – Kevin Smothers, MD, Sutter Health GUEST PRESENTER		BLS Providers, Public – James Hendricks, Herald Fire District	EX-OFFICIO MEMBERS		
X Hospital System – Michael Scates, Kaiser Permanente X County EMS Medical Director – Hernando Garzon, MD X Hospital System – Kevin Smothers, MD, Sutter Health GUEST PRESENTER	Х	BLS Providers, Private – James Pierson, Medic Ambulance	Х	County Primary Health Division – Sandy Damiano, PhD	
X Hospital System – Kevin Smothers, MD, Sutter Health GUEST PRESENTER	Х	Hospital System – Michael Korpiel, Dignity Health	X	County EMS Administrator – David Magnino	
	Х	Hospital System – Michael Scates, Kaiser Permanente	Х	County EMS Medical Director – Hernando Garzon, MD	
X Brian Jensen, Hospital Council	Х	Hospital System – Kevin Smothers, MD, Sutter Health	GUEST PRESENTER		
			Х	Brian Jensen, Hospital Council	

Advisory Group Members in Attendance: 8 – *Quorum present* Public/Guests in Attendance: 12

Staff: Stephanie Mello

Sacramento County Emergency Medical Advisory Group

Торіс	Minutes
Welcome, Introductions and Opening Remarks- <i>Sandy Damiano,</i> <i>PhD</i>	 Sandy Damiano welcomed advisory group members, guests, and members of the public, and reviewed the agenda and meeting materials. <u>Agenda Review</u>: Approval of December Meeting Minutes, EMS Committee Update, COVID Update, Wall Times. <u>Materials</u>: Approval of December Meeting Minutes, APOT Data. <i>Materials are posted on the website</i>. Link: <u>https://dhs.saccounty.net/PRI/EMS/Pages/Emergency-Medical-Advisory-Group.aspx</u> <u>Additional Agenda Items for Discussion</u>: None <u>Other Member Announcements</u>: None
Roll Call – Stephanie Mello	Stephanie Mello conducted roll call. Quorum present.
Meeting Minutes – <i>Stephanie Mello</i>	 APPROVED – Advisory Group members had no changes to the December 9, 2021, draft meeting minutes. Meeting minutes were approved on a motion by Michael Korpiel and seconded by Kevin Smothers. Approved by vote of members in Zoom chat.
EMS Committee Update – <i>Hernando Garzon,</i> <i>MD</i>	 Dr. Garzon: No EMS Committee meetings since the December meeting. No updates to report.
COVID Update – <i>Hernando Garzon,</i> <i>MD</i>	 Dr. Garzon provided an update on COVID-19: <u>COVID Numbers</u>: Decrease in Omicron COVID cases and COVID hospital admissions, hospitals are slowly decompressing, ICU's are still full and are typically the last to decompress, non-COVID census remains high and hospitals are still impacted. Decreasing numbers for hospital ER visits.
Wall Times – Current and Post Executive Order <i>All</i>	 <u>State Surge Build Out:</u> State supported hospital build out added over 200 beds. 5 of 9 Sacramento area hospitals have APOT paramedics. State covered support ends March 31, 2022. APOT paramedics will remain available, if the hospitals can/will pay for them. <u>APOT Times</u>: Dr. Garzon presented APOT data. APOT times improved at hospitals with State supported surge beds and APOT paramedics. David Magnino presented additional APOT data showing a Monday surge. Michael Korpiel – Dignity Health explained Monday's higher APOT times. Dr. Kirk – UC Davis concurred. Dr. Kirk – UC Davis agrees that APOT paramedics are helpful in getting ambulances back into service.

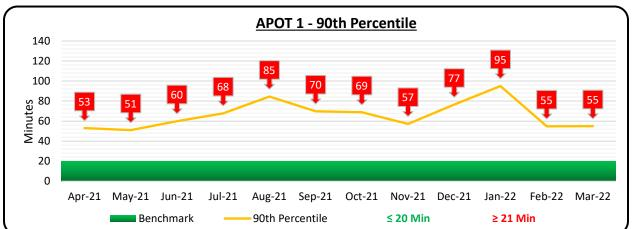
Sacramento County Emergency Medical Advisory Group

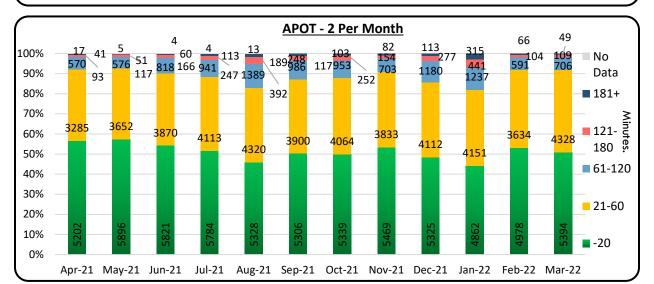
	 <u>APOT Paramedics:</u> APOT paramedics scope versus transporting paramedics. Can the scope be extended for APOT paramedics? Dr. Garzon approves, but the issue is the availability of medications and supplies for the APOT paramedics. Hospitals can lend some equipment. Providing medications is a challenge. <u>APOT Workgroup Update:</u> Hospitals exchanged best practices and instituted some of them. The group continues to discuss resolving APOT issues post March 31, 2022. Action item for the hospitals is to share their plans post March 31, 2022 to consolidate patients on the wall into fewer paramedics and keep the lower APOT times. Michael Korpiel – Dignity Health – EMS feels hiring more staff is the solution, but hiring more staff doesn't resolve the hospital overcrowding and backlog of the system. Dr. Garzon - solutions must be collaborative. EMS transports account for about 15% of emergency room traffic. Dr. Kirk – UC Davis – Everyone has a part and solutions must also have an EMS base. David Magnino – EMS has implemented Assess and Refer, but due to regulations, is unable to implement alternate destinations. Sandy Damiano – Clarified that Dr. Kirk is asking if EMS has asked the State if it can use alternate destinations during this emergency. <u>Post State Support:</u> Michael Korpiel – Dignity Health - Expressed concern that post March 31, 2022, the hospitals will be expected to hire and replace the APOT paramedics. Due to staffing shortage, hospitals are unable to find staff to hire. Jimmy Pierson – Medic Ambulance – Commented that the state associations need to come together to discuss better solutions or coalition type meetings. Sandy Damiano – Firefighter and Hospital Associations recently wrote a letter to the State urging then to move forward with solutions to mitigate APOT. <u>Computer Aided Dispatch (CAD) Interface:</u> David Magnino shared a screen shot of the EMResource CAD interface including real time ambulance transports in route to a hospital, the number of ambula
Public Comment	 <u>David Buettner - UC Davis</u>: Following up on using data actionable items. We can discuss at MAC drawing up criteria on when the control facility should be used to make the system more balanced and get ambulance back out in the field to respond to calls. <u>Jimmy Pierson – Medic Ambulance:</u> Review the paramedic accreditation process and possible online training. Allow providers to provide interim paramedic orientation to get paramedics in the field quicker, and then attend the monthly orientation. Waiting for orientation class is counterproductive to getting paramedics in the field. David Magnino will discuss with the EMS team.

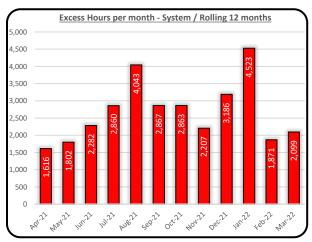
Sacramento County Emergency Medical Advisory Group

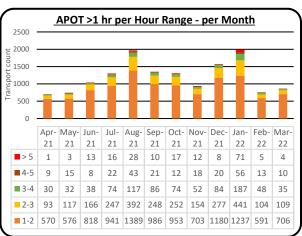
	Rose Colangelo – Sutter Roseville ED Director: Always happy to collaborate with APOT and provide any help they can.
Action Item	Subgroup: Develop a document, as a united front, that lays out the system issues, identifies the pitfalls, identifies what has already been done, and pulls together solution areas.
	<u>Alternate Destinations:</u> David Magnino and Dr. Garzon to discuss the issue of alternate destinations and what's the State's thinking or when it might let up, given the situation in Sacramento County.
Closing Remarks and Adjourn –	Sandy thanked everyone for participating in today's meeting and acknowledged the hard work of everyone in the group.
Sandy Damiano	With no additional business to discuss, the meeting adjourned at approximately 3:43 PM.
Next Meeting	Thursday, April 14, 2022 / 2:30 PM – 4:00 PM https://us06web.zoom.us/j/82434475443?pwd=UXV2blpPM3o1eFlqRm4vcmpRWjRydz09 Meeting ID: 824 3447 5443 Passcode: 220252

APOT 1, 2 & 3 - ROLLING 12 MONTHS / SYSTEM



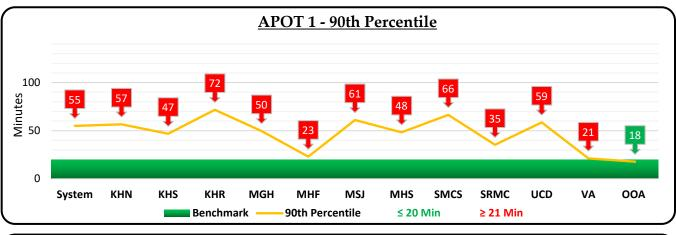


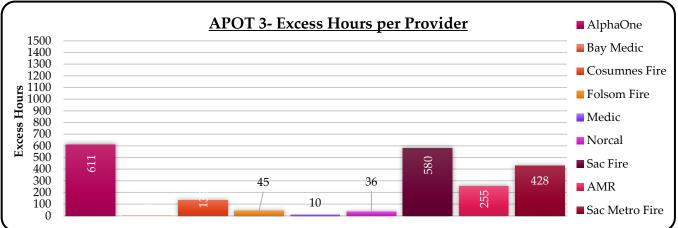


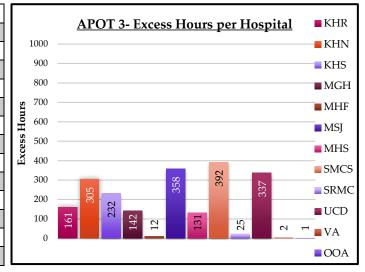


APOT 1 PER HOSPITAL & APOT 3 PER HOSPITAL & PROVIDER AGENCY FOR MARCH - 2022

APOT-1 represents the time (in minutes) under which 90% of patients have their care transferred from EMS to hospital staff. **APOT-2** is the percentage of patients whose care is transferred from EMS to hospital staff by designated time frames (see graph key for time ranges). A**POT-3** Represents the excess time (in hours) over 20 minutes aggregate of patient transferred from EMS to hospital per month. Illustrated is the System Total Excess hours per month. *Example: if APOT in min is 184min then 184-20(APOT benchmark) = 164min. Then 164/60 = 2.73hrs*







APOT >1hr per Hour Range							
Hospital Names	1-2	2-3	3-4	4-5	> 5		
KHR	66	13					
KHN	117	8	4				
KHS	69	27	6	1	1		
MGH	47	1	1				
MHF	3						
MSJ	133	22	6				
MHS	35	1					
SMCS	143	19	1	1			
SRMC	5						
UCD	88	18	17	8	3		
VA							
System	706	109	35	10	4		

рот

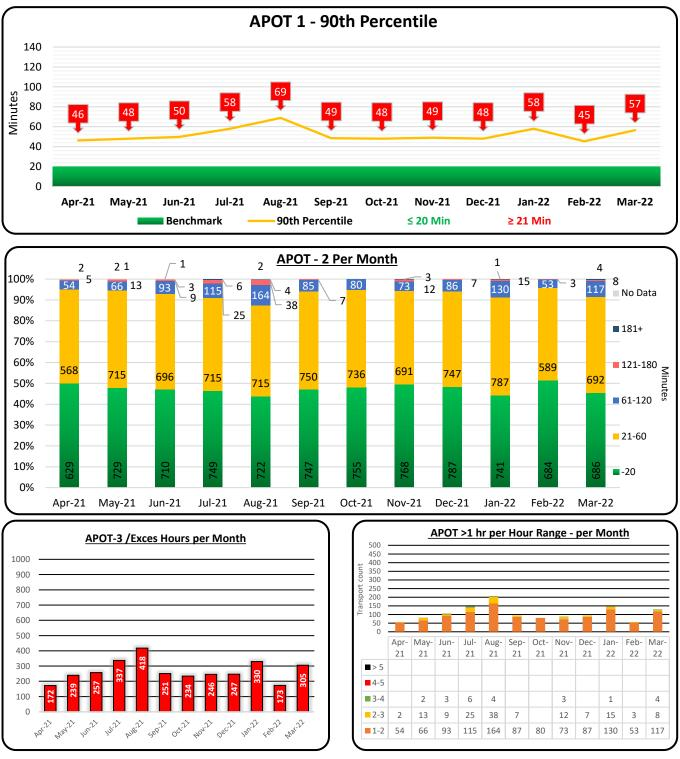
- 1

APOT Table - March 2022

Key: Green Low /Best / Red Highest

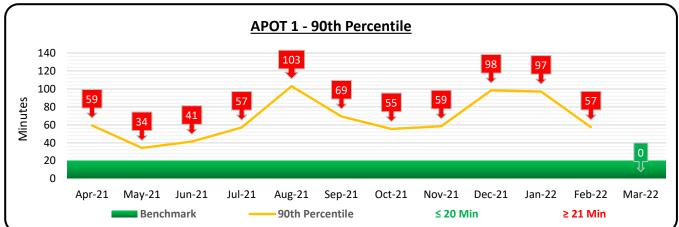
Hospital Names	Excess Hours	APOT in Minutes	Percentage within 20 min	EMS Field to ED Patient count	Average Cost of Excess Hours to EMS Strike Team Rate \$210.74hr	Average Cost per 10 patients
Kaiser Roseville	161	1:11:41	45.93	614	\$33,958.54	\$553.07
Kaiser Morse	305	0:56:32	45.52	.% 1507	\$64,298.53	\$426.67
Kaiser South	232	0:46:51	68.41	% 1415	\$48,854.10	\$345.26
Mercy General	142	0:49:39	40.02	.% 822	\$29,834.74	\$362.95
Mercy Folsom	12	0:23:04	87.52	.% 569	\$2,489.19	\$43.75
Mercy San Juan	358	1:01:05	47.45	5% 1587	\$75,506.53	\$475.78
Mercy Methodist	131	0:48:21	38.85	5% 780	\$27,692.75	\$355.04
Sutter Sacramento	392	1:06:22	28.92	.% 1293	\$82,677.24	\$639.42
Sutter Roseville	25	0:35:14	64.95	368	\$5,258.14	\$142.88
UC Davis	337	0:58:34	52.80	0% 1375	\$71,084.22	\$516.98
VA Sacramento	2	0:21:11	89.51	% 162	\$396.54	\$24.48
Out of Area	1	0:17:48	96.81	% 94	\$196.69	\$20.92
System	1871	0:54:47	53.11	% 9,373	\$394,219.20	\$420.59

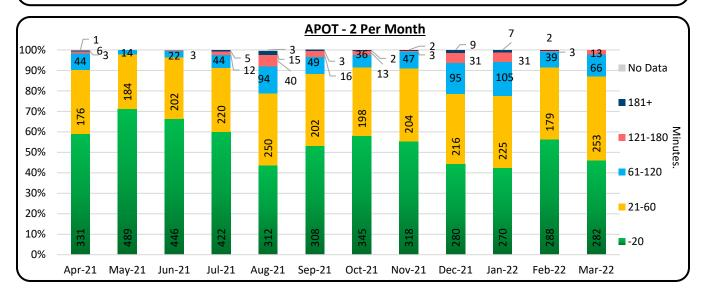
APOT 1, 2 & 3 - ROLLING 12 MONTHS / KAISER NORTH

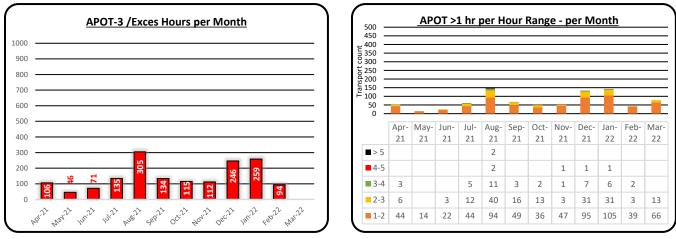


APOT 1, 2 & 3 - ROLLING 12 MONTHS / KAISER ROSEVILLE

APOT-1 represents the time (in minutes) under which 90% of patients have their care transferred from EMS to hospital staff. **APOT-2** is the percentage of patients whose care is transferred from EMS to hospital staff by designated time frames (see graph key for time ranges). A**POT-3** Represents the excess time (in hours) over 20 min aggregate of patient transferred from EMS to hospital per month. Illustrated is the System Total Excess hours per month. *Example: if APOT in min is 184min then 184-20(APOT benchmark) = 164min. Then 164/60 = 2.73hrs.* APOT >1hr represents any transport with an APOT greater than one hour per hour range.

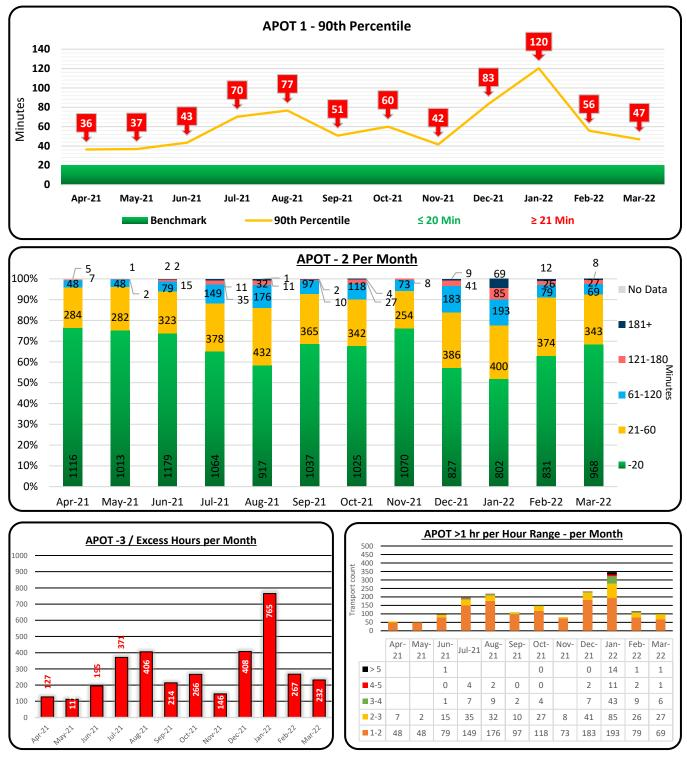






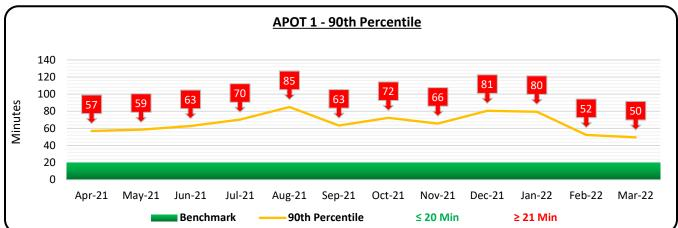
Completed by: Sacramento County Emergency Medical Services Agency (SCEMSA) Updated: 4.7.2022

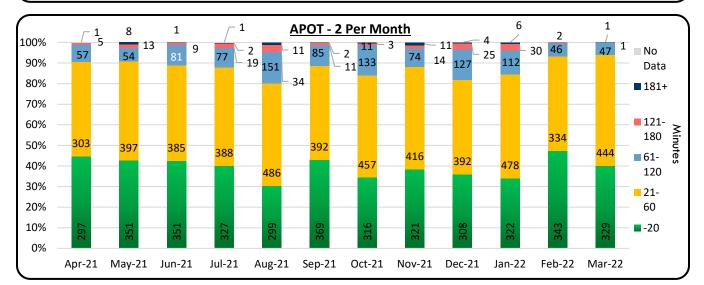
APOT 1, 2 & 3 - ROLLING 12 MONTHS / KAISER SOUTH

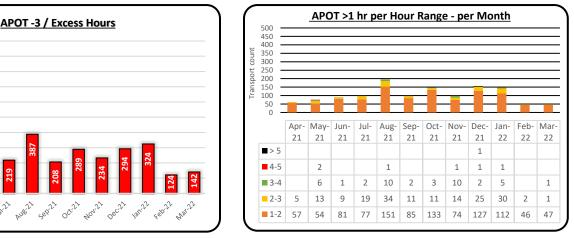


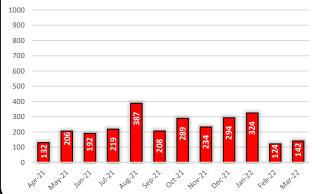
APOT 1, 2 & 3 - ROLLING 12 MONTHS / MERCY GENERAL

APOT-1 represents the time (in minutes) under which 90% of patients have their care transferred from EMS to hospital staff. APOT-2 is the percentage of patients whose care is transferred from EMS to hospital staff by designated time frames (see graph key for time ranges). APOT-3 Represents the excess time (in hours) over 20 min aggregate of patient transferred from EMS to hospital per month. Illustrated is the System Total Excess hours per month. Example: if APOT in min is 184min then 184-20(APOT benchmark) = 164min. Then 164/60 = 2.73hrs



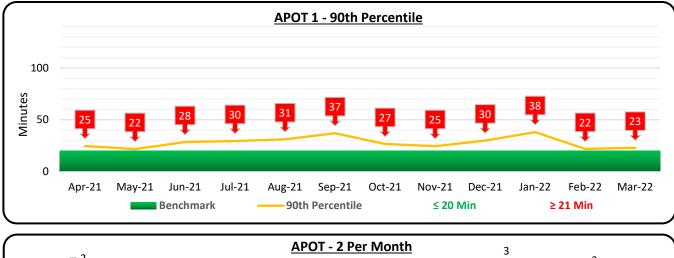


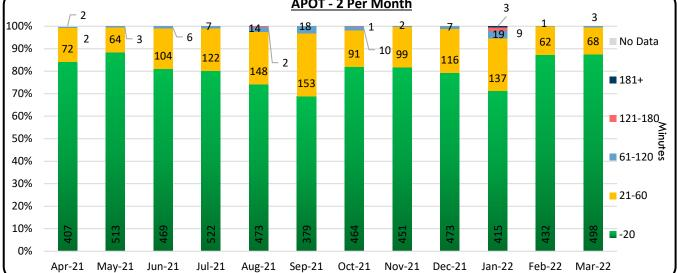


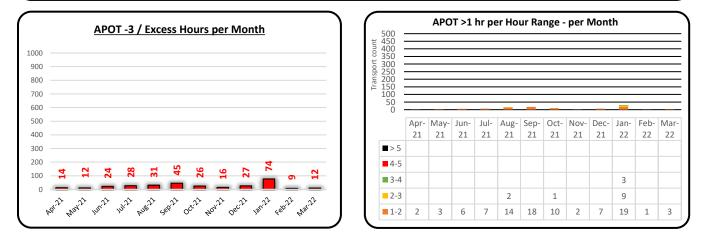


Completed by: Sacramento County Emergency Medical Services Agency (SCEMSA) Updated: 4.7.2022

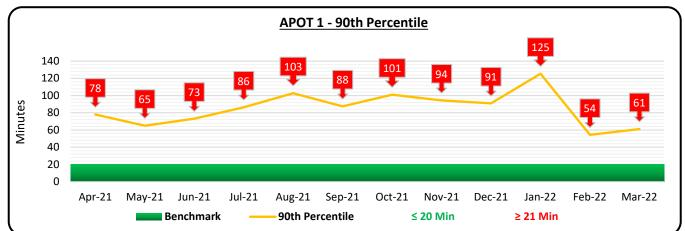
APOT 1, 2 & 3 - ROLLING 12 MONTHS / MERCY OF FOLSOM

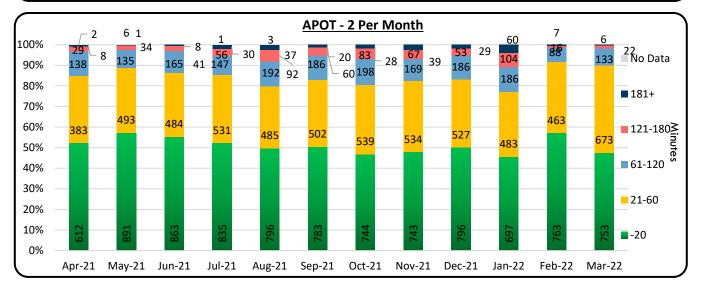


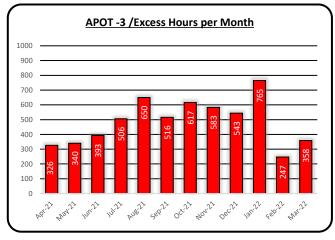


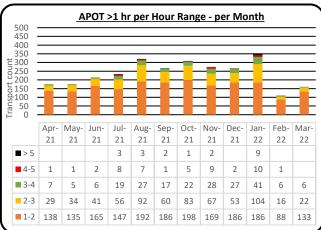


APOT 1, 2 & 3 - ROLLING 12 MONTHS / MERCY SAN JUAN

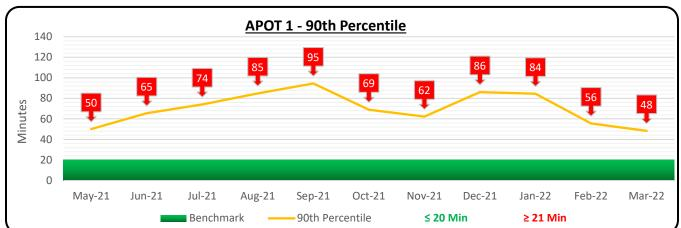


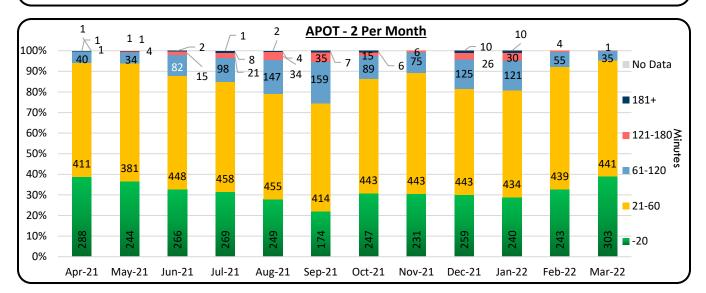


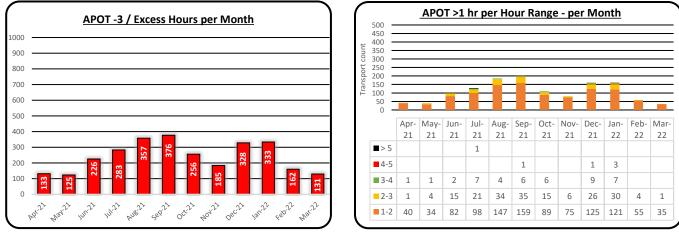




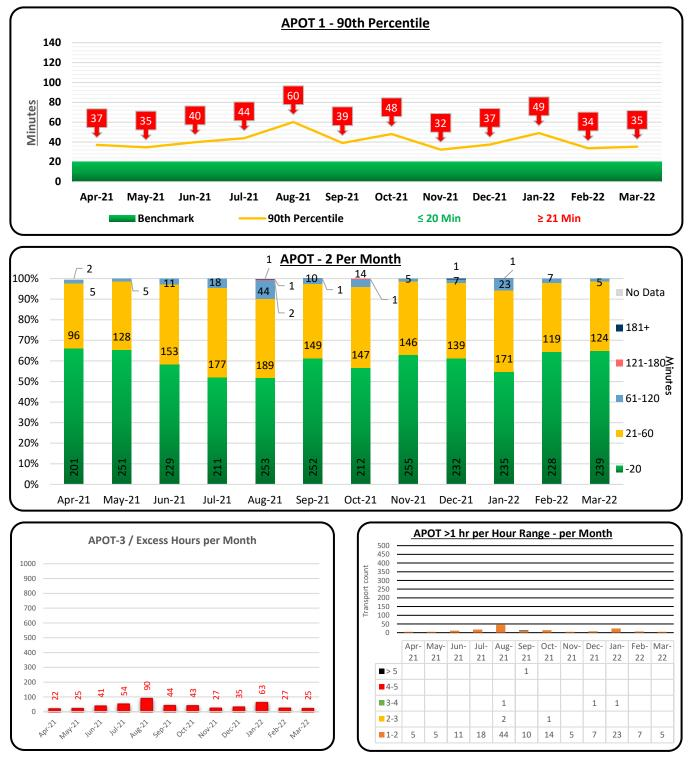
APOT 3 - ROLLING 12 MONTHS / MERCY METHODIST





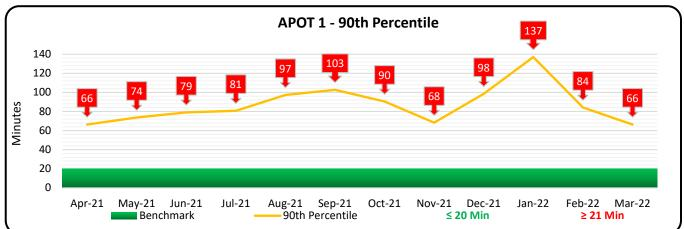


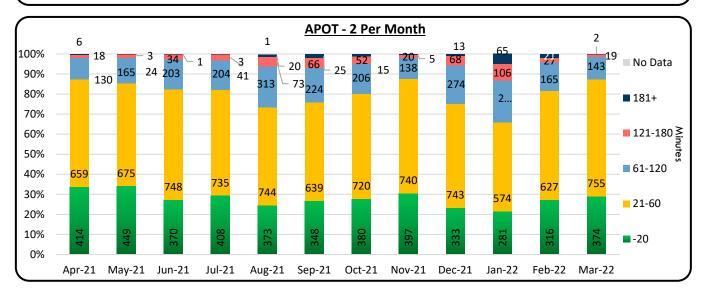
APOT 1, 2 & 3 - ROLLING 12 MONTHS / SUTTER ROSEVILLE

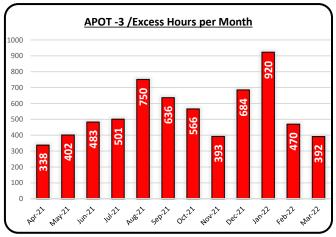


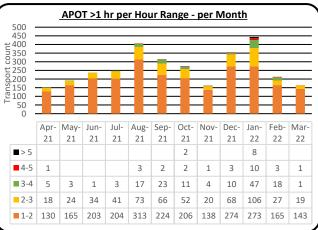
APOT 1, 2 & 3 - ROLLING 12 MONTHS / SUTTER SACRAMENTO

APOT-1 represents the time (in minutes) under which 90% of patients have their care transferred from EMS to hospital staff. **APOT-2** is the percentage of patients whose care is transferred from EMS to hospital staff by designated time frames (see graph key for time ranges). A**POT-3** Represents the excess time (in hours) over 20 min aggregate of patient transferred from EMS to hospital per month. Illustrated is the System Total Excess hours per month. *Example: if APOT in min is 184min then 184-20(APOT benchmark) = 164min. Then 164/60 = 2.73hrs*



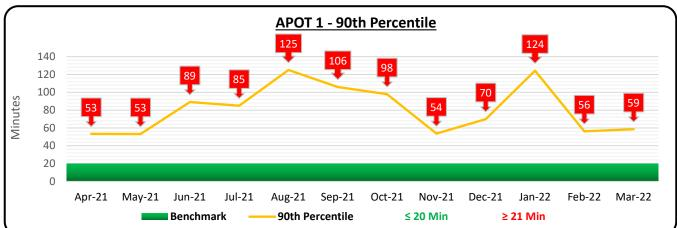


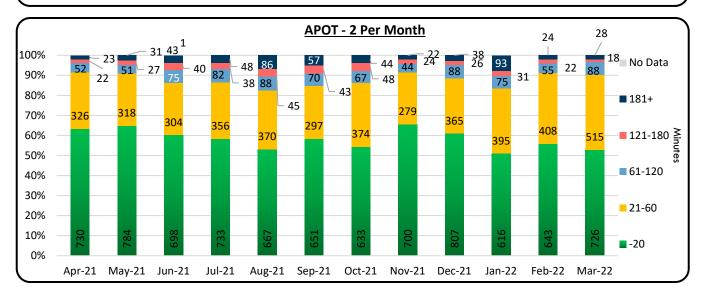


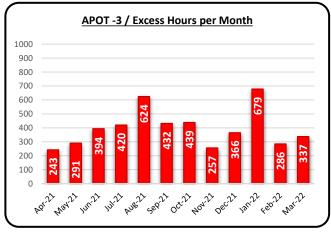


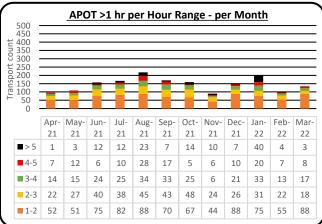
Completed by: Sacramento County Emergency Medical Services Agency (SCEMSA) Updated: 4.7.2022

APOT 1, 2 & 3 - ROLLING 12 MONTHS / UC DAVIS









APOT 1, 2 & 3 - ROLLING 12 MONTHS / VA

