

# **EARLY ENGAGEMENT PHASE**

NOVEMBER 1, 2017 - APRIL 13, 2018

#### REFERRAL SOURCE

#### SERVICES PROVIDED FOR ALL

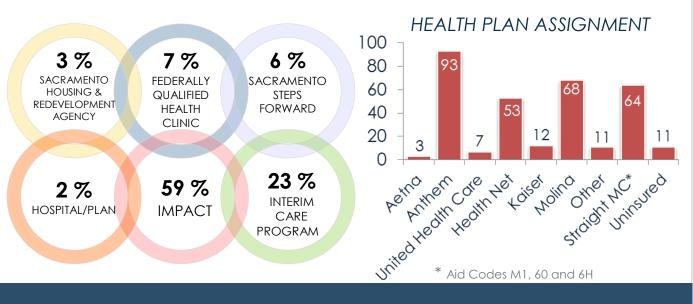
OUT OF 6, 117 SERVICES

50% CARE COORDINATION

16% HOUSING COORDINATION

34% PROGRAM READINESS COORDINATION








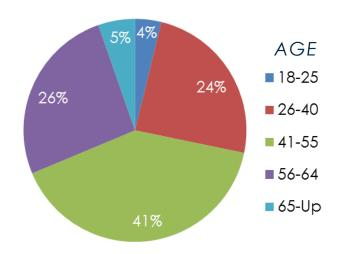
322 ENROLLED INTO PATHWAYS \*393 TOTAL; 5,432 TOUCHES

### GEOGRAPHIC REACH

REGION	# OF CLIENTS
North	320
East	12
South	56
West	5
TOTAL	393

#### **GENDER**





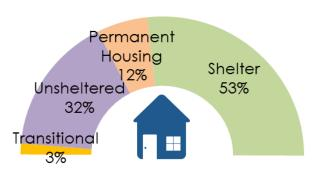




## **EARLY ENGAGEMENT PHASE**

NOVEMBER 1, 2017 - APRIL 13, 2018

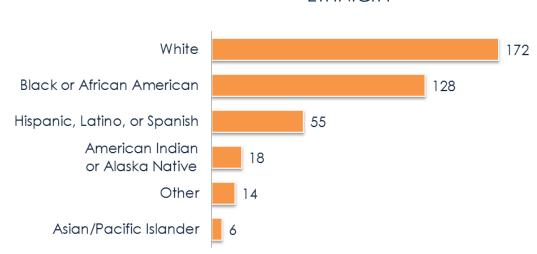
#### HOUSING DISPOSITION



**Transitional:** Mather Community Campus and Wind Youth Services.

Permanent Housing: Apartment, shared housing and PSH.
Shelter: Volunteers of America, Union Gospel,
Winter Shelter, and Salvation Army.

# ETHNICITY



## **CURRENT ENROLLEES**



2 Pregnant Women



10 Women

with Children



85% are homeless

\*There are currently no enrollees at-risk of homelessness



**15%** are permanently housed/transitional

